

PBMI Annual Water Quality Report

2021

PALA BAND OF MISSION INDIANS [PBMI] – 2021 CONSUMER CONFIDENCE REPORT

IN THIS ISSUE

How Do You Know Pala's Water Is Safe to Drink?

by Pala Environmental Department [published: June 17, 2022]

This report is a snapshot of your water quality. Every year, the Pala Band of Mission Indians provides their Annual Water Quality Report, with all of the previous year's data.

Included are details about:

- WHERE your water comes from,
- WHAT it contains
- <u>HOW</u> it compares to standards set by regulatory agencies.

Pala is committed to providing you with this information because informed customers are our best allies....and you have the right to know what you are drinking.

The US Environmental Protection Agency (USEPA) sets standards on the levels of each contaminant allowed in your drinking water. They also determine at what levels these contaminants may cause your water to be unsafe. The Pala Utilities Department (PUD) works very hard to make sure that your water meets these standards, and is ultimately safe for everyone to drink.

Some of the ways that Pala ensures the safety of your water includes:

- PUD chlorinates the water and maintains the wells, storage tanks, pipelines, and distribution systems.
- Pala Environmental Department (PED) staff helps test the water quality every month to make sure that the water is free from harmful bacteria & other contaminants.

Finally, Pala Environmental Department makes sure that our water complies with all Federal USEPA laws & regulations. Our staff have also done a number of different reports to protect our groundwater source:

- Source Water Assessment Report & Protection Plan
- Pala Water Conservation Guidelines
- Pala Well & Septic System Guidelines

So, let's learn about the quality of your water in these easy-to-read charts. Pala Environmental Department is happy to share our 2021 Drinking Water Quality Report with you, which complies with the Safe Drinking Water Act (SDWA).



Where Does My Water Come From

Learn about where the water that you drink every day comes from. We get our water from a pretty unique source, different from most of the rest of the County.

Page 2



Water Quality Charts

Learn about what we sampled for each year, and how our water quality measures up to the standards in our easy-to-read charts.

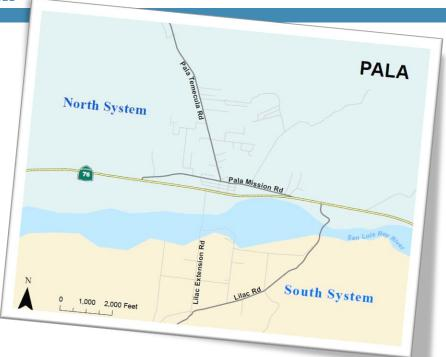
Page 4-6

Where Does My Water Come From?

Pala's drinking water comes from groundwater pulled from the Pala Groundwater Basin. This basin lies directly underneath the San Luis Rey River & the Pala village area. It is replenished by rain events & surface water flows from local creeks and rivers. During our current drought, it is very important to conserve our groundwater resources, since we have not had the rains that would normally fill the basin up.

Pala's two different water distribution systems are separated by the San Luis Rey River, which flows east to west through the center of the reservation. All residents living north of the SLR River, belong to the NORTH Public Water System. There are 4 wells in this system, which pull water up from the groundwater basin, and stores it in large storage tanks. All water is treated with chlorine to kill any bacteria and gravity-fed down from the storage tanks to your tap.

All residents living south of the SLR River, belong to the <u>South Public Water System</u>, which is fed by 4 wells.



PALA NORTH WATER SYSTEM

- All residents & Pala Casino Patrons/Employees living NORTH of the San Luis Rey River
- 4 wells
- NORTH PWS ID# 0605153

PALA SOUTH WATER SYSTEM

- All residents living SOUTH of the San Luis Rey River
- 4 wells
- SOUTH PWS ID# 0600144

Do I Need To Take Special Precautions?

IF you would like to learn more about drinking water contaminants & potential health effects, you can call:

US EPA's Safe Drinking Water Hotline (800-426-4791) All drinking water from the tap, and even bottled water, is expected to contain at least a small amount of certain contaminants. This does not automatically mean that the water is unsafe to drink.

However, some people may be more vulnerable to contaminants in drinking water than the general population. Immuno-compromised persons, such as persons with cancer undergoing

chemotherapy, persons who have undergone organ transplants, people with HIV/AIDS or other immune system disorders, some elderly, and infants can all be particularly at risk from infections.

These people should seek advice about drinking water from their health care providers. The US Environmental Protection Agency (US EPA) and the Centers for Disease Control (CDC) have guidelines on appropriate means to lessen the risk of infection by Cryptosporidium and other microbial contaminants, which are all available from the Safe Drinking Water Hotline (800-426-4791).




WATER CONSERVATION FACTS



Water-Wise Landscaping

By reducing the amount of water-thirsty grass in your yard, and replacing it with water-wise landscaping, you can reduce the amount of water you use, AND help bring in hummingbirds & butterflies to your yard.



Drip Irrigation

Drip Irrigation is a great way to save water. Not only does it reduce outdoor water use by only watering plants where they need it, it is also easier to manage than traditional landscaping irrigation practices.

DROUGHT FACTS

93%

This is how much of the state of California that is in a Drought. Pala has low groundwater levels & is in a Moderate Drought. [source: US Drought Monitor]

15%

Californians have been asked to reduce their water usage by this amount. [source: Calif. DWR]

FOR MORE INFORMATION

Want to learn more about how to conserve? Check out this local San Diego County resource.

http://www.watersmartsd.org/

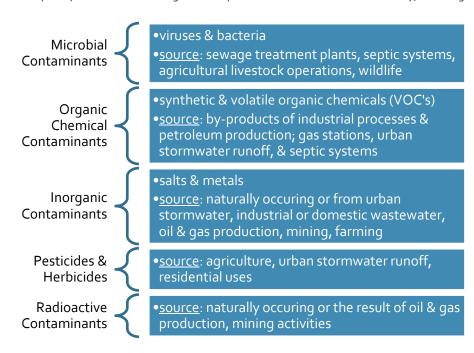


Contaminants can be found in all types of water, which is why we test our water. Often, those contaminant levels are lower than what might be harmful for you.

Why Are There Contaminants In My Drinking Water?

Drinking water, as well as bottled water, may reasonably be expected to contain at least small amounts of some contaminants. The presence of contaminants does not necessarily indicate that water poses a health risk. More information about contaminants & potential health effects can be obtained by calling the US Environmental Protection Agency's Safe Drinking Water Hotline at (800-426-4791).

The sources of drinking water (both tap & bottled water) include: rivers, lakes, streams, ponds, reservoirs, springs, and groundwater. As water travels over the surface of the land or through the ground, it dissolves naturally occurring minerals and, in some cases, radioactive material. It can also pick up substances resulting from the presence of animals or human activity, including:



In order to ensure that tap water is safe to drink, the USEPA sets regulations that limit the amount of certain contaminants in water provided by Public Water Systems. Food & Drug Administration (FDA) regulations establish limits for contaminants in bottled water, which must provide the same protection for public health.

Pala's Water Quality Tables

The tables on the next few pages list all of the <u>drinking water contaminants detected during the 2020 calendar year</u>. The presence of contaminants in the water does not necessarily indicate that the water poses a health risk. Unless otherwise noted, the data presented in these tables are from testing done in the calendar year of the report. The US EPA requires monitoring for certain contaminants less than once per year because the concentrations of these contaminants do not change frequently.

Results for the NORTH PUBLIC WATER SYSTEM are in BLUE. Results for the SOUTH PUBLIC WATER SYSTEM are in YELLOW.

	<u>Sampling</u> <u>Requirements</u>	Sampling Conducted (months)	Total E.Coli Positives	Assessment Triggers	Assessments Conducted	Typical Sources in Drinking Water
Microbiological Contaminants	_					tested in 2021
North PWS# 0605153	15 samples / monthly	12 out of 12	0	1	1	(total coliform) naturally present in the environment; (fecal coliform/e.coli) human
South PWS# 0600144	2 samples / monthly	12 out of 12	0	0	0	& animal waste

We are required to test your water regularly for signs of microbial contamination. Positive test results could lead to follow-up investigations called <u>assessments</u> and potentially the issuance of public health advisories. <u>Assessments</u> could lead to required corrective actions. The information above summarizes the results of those tests. During 2021, we completed one Level 1 Assessment.

<u>Units: ppm</u> = parts per million, or milligrams per liter (mg/L) <u>Units: ppb</u> = parts per billion, or microgram per liter (ug/L) N/A = Not Applicable

ND = Not Detected

 $\mathbf{\Pi}$ = Treatment Technique: required process intended to reduce the level of a contaminant in drinking water

A NOTE ON MICROBIOLOGICAL CONTAMINANTS / COLIFORM DATA

Coliforms are bacteria that are naturally present in the environment & are used as an indicator that other (potentially harmful) waterborne pathogens may be present, or that a potential pathway exists through which contamination may enter the drinking water distribution system. Coliforms were found, indicating the need to look for potential problems in water treatment or distribution. When this occurs, we conduct a Level 1 Assessment.

<u>Positive samples</u> = positive samples/year: the # of positive coliform samples taken that year.

Positive test results could lead to follow-up investigations, called **Assessments**.

<u>Assessment Triggers</u> = the number of Assessment Reports / Public Health Advisories conducted this year.

	<u>Violation</u> <u>Unit</u>		its MCL Goal (MCLG)	Maximum Contaminant Level (MCL)	North PWS# 0605153		South PWS# 0600144		
		<u>Units</u>			Your Water	Range	Your Water	Range	Typical Sources in Drinking Water
Disinfectants									tested in 2021
Chlorine	No	ppm	4	4	0.595	0.02 - 1.8	0.231	0.02 - 0.79	Drinking water additive used for disinfection
Disinfection By-Products									tested in 2021
5 Haloacetic Acids (HAA5s)	No	ppb	n/a	60	ND	n/a	ND	n/a	
Total Trihalomethanes (TTHMs)	No	ppb	n/a	80	12	n/a	12	n/a	 by-product of drinking water chlorination

A NOTE ON DISINFECTION BY-PRODUCTS

Chlorine was first used to treat drinking water in 1850 (to counter a cholera epidemic in London), and is still the most widely used treatment technique to remove waterborne diseases. It can sometimes react within the distribution network, forming disinfection by-products, which is why we monitor this parameter at community households every year.

Inorganics & Radiological Contaminants

During 2021, Pala Utilities Department sampled for inorganic and radiological contaminants, as required by the Safe Drinking Water Act (SDWA), on an annual basis. The items listed below are just a few of the items sampled. Sampling requirements are determined by the USEPA.

Nitrate in drinking water at levels above 10 ppm is a health risk for infants of less than 6 months of age. High nitrate levels in drinking water can cause blue baby syndrome. Nitrate levels may rise quickly for short periods of time because of rainfall or agricultural activity. If you are caring for an infant, you should ask for advice from your health care provider.

				Maximum	North PWS# 0605153		South PWS# 0600144		
	<u>Violation</u>	<u>Units</u>	MCL Goal (MCLG)	Contaminant Level (MCL)	Your Water	Range	Your Water	Range	Typical Sources in Drinking Water
Inorganics									tested in 2017 & 2018 & 2019 & 2020 & 2021
Barium	No	ppm	2	2	0.053	0.036 - 0.053	0.04	0.019-0.04	Discharge of oil drilling wastes & metal refineries; erosion of natural deposits
Fluoride	No	ppm	4	4	0.38	ND - 0.38	0.22	0.21 - 0.22	Erosion of natural deposits; water additivie which promoties strong teeth; discharge from fertilizer & aluminum factories
Nitrate (as Nitrogen)	No	ppm	10	10	8.4	2.7 - 8.4	3.1	3 - 3.1	runoff/leaching from fertilizer use; leaching from septic tanks, sewage; erosion of natural deposits.
Selenium	No	ppb	50	50	3.5	ND-3.5	8.4	4.8 - 8.4	Discharge - petroleum, glass, metal refineries; natural deposit erosion; discharge - mines/chemical manufacturers; runoff
Sodium	n/a	ppm	n/a	n/a	92	47 - 92	100	43-100	Erosion of natural deposits; salt water intrusion
Radiological Contaminants									tested in 2017
Adjusted Gross Alpha (excl. radon/uranium)	No	pCi/L	0	15	6.21	ND - 6.21	1.2	0.54 - 1.87	erosion of natural deposits
Uranium (combined)	No	ppb	0	30	6.3	ND - 6.25	1.8	ND - 1.78	

<u>Units: ppm</u> = parts per million, or milligrams per liter (mg/L) <u>Units: ppb</u> = parts per billion, or microgram per liter (ug/L) <u>Units: pCi/L</u> = picoCuries per liter (pCi/L)(unit of radioactivity) N/A = Not Applicable

ND = Not Detected

NR = Monitoring not required, but recommended

DEFINITIONS

<u>MCL = Maximum Contaminant Level:</u> The highest level of a contaminant that is allowed in drinking water. MCLs are set as close to the MCLGs as feasible using the best available treatment technology.

<u>MCLG = Maximum Contaminant Level Goal:</u> The level of a contaminant in drinking water below which there is no known or expected risk to health. MCLGs allow for a margin of safety.

Waterwise Landscapes
 •use native & low-water plants
 •use drip irrigation & water early in the am
 •toilets, faucets, showerheads
 •check for outdoor leaks & hoses
 Energy Star Appliances
 •EnergyStar uses less water & less energy
 •dishwasher, washing machine, showerheads

For more WATER CONSERVATION TIPS...

See Planet Pala's FB or Instagram page, or visit the Pala Environmental Office

Creating a Low-Water Garden

Creating a Waterwise Garden

How to **Achieve Your** Goal

Goal: Create Healthy Soils

Healthy

Soil with good bugs & lots of nutrients Soil with air circulation & room for deep roots Soil that can hold moisture

Correct balance of nutrients

Step-by-Step Guide

Test your soil to see what nutrients you might be missing (so you can add them) Till your soil to a depth of 6" to break up compacted soil

Add organic materials, compost, & shredded leaves after tilling it Add soil amendments & missing nutrients (eg: bat gauna, seaweed, etc)

Goal: Finding the Right Plants

Use plants native to our area

Use low-water plants

Create interesting looking landscapes Consider the size of the plants & their watering needs

Plant trees to shade the hottest parts of your house & your air conditioner

Step-by-Step Guide

These plants are disease-resistent & attract all of our local pollinators These are colorful, attract wildlife, & don't take a lot of water or maintenance Mixing succulents & flowers/grasses can add interest & movement in your yard Mixing together plants of all different sizes can create visual interest Plant trees along west/northwest to provide mid-afternoon shade



Step-by-Step Guide



Plants

Don't overwater your landscape

Turn OFF irrigation when it rains

No surface runoff to roads/walkways

Don't waste water

Use drip irrigation Arrange plants with similar water needs together on the same waterline Use an automated irrigation system with real-time weather sensors Consider breaking up your watering schedule to allow water to soak in Fix any wayward sprinklers. Water in the

Goal: Maintaining Your Garden

Reduce Weeds Maintenance Rain water harvesting - use more of Mother Nature's free water

Keep plants blooming longer

Check your irrigation yearly

Designate Your Garden a Certified Wildlife Habitat

Step-by-Step Guide

early morning

Put down 3-5" of mulch; replenish yearly

Rain Barrels/Cisterns, Rain Gardens

Deadhead (cut off dead blooms) & pruning will keep your plant blooming

Check for leaks & fix promptly

https://www.nwf.org/Garden-for-Wildlife/Certify









Lead & Copper

Are you concerned about lead and copper in your water? If present, elevated levels of lead can cause serious health problems, especially for pregnant women and young children. Lead in drinking water is <u>primarily from materials and components associated with service lines and home plumbing</u>. Public Water Systems are responsible for providing high quality drinking water, but they cannot control the variety of materials used in plumbing components. When

your water has been sitting for several hours, you can <u>minimize the potential for lead exposure</u> by flushing your tap for 30 seconds – 2 minutes before using water for drinking or cooking. Here are the results for Pala's most recent Lead & Copper sampling, in summer 2021. We had no violations for Lead and Copper in our drinking water. If you are interested in having your home tested during our next round of Lead & Copper sampling, contact the Pala Environmental Department office to get on our list (760-891-3510).

If you are concerned about lead in your water, you may wish to have your water tested. Information on lead in drinking water, testing methods, & steps you can take to minimize exposure is available from the USEPA Safe Drinking Water Hotline at 1-800-426-4791 or http://www.epa.gov/your_drinking-water/basic-information-about-lead-drinking-water

			MCI CI	Action Level	North PWS# 0605153		South PWS# 0600144		
	<u>Violation</u>	<u>Units</u>	MCL Goal (MCLG)	(AL)	Your Water	<u>Range</u>	Your Water	<u>Range</u>	Typical Sources in Drinking Water
Lead & Copper Rule (90th Pero	tested in 2019 & 2021								
Lead	No	ppb	0	15	1.5	0 sites over Action Level	0	0 sites over Action Level	corrosion of household water plumbing systems; discharges from industrial
Copper	No	ppm	1.3	1.3	0.69	0 sites over Action Level	0.455	0 sites over Action Level	manufacturers; erosion of natural deposits

Definition: AL = Action Level: The concentration of a contaminant which, if exceeded, triggers treatment or other requirements which a water system must follow.

Significant Deficiencies

Sanitary deficiencies are defects in a water system's infrastructure, design, operation, maintenance, or management that cause, or may cause interruptions to the "multiple barrier" protection system and adversely affect the system's ability to produce safe and reliable drinking water in adequate quantities. The following is a listing of significant deficiencies that have yet to be corrected. Your public water system is still working to correct these deficiencies and interim milestones are shown, as applicable.

Deficiency Title: Lack of Cross-Connection Control Program [Date Identified: 4/17/2019; Overall Due Date: 9/26/2019][Both systems]

<u>Deficiency Description:</u> There is no formal cross-connection control program (CCCP) with written documentation of the testing and inspection activities.

<u>Corrective Action Plan:</u> A CCCP, including annual inspection and testing of all backflow prevention assemblies, needs to be developed and implemented.

Public Notice for Monitoring/Reporting & Other Violations [Begin/End Date: 1/1/2021 - 12/31/2021][NORTH PWS#09-0605153]

Contaminant Name: Nitrate [reported as Nitrogen]


Type of Violation: Major monitoring/reporting violation for routine chemical monitoring at 1 well site

<u>Steps Taken to Correct Violation:</u> No additional steps needed – well was non-operational due to maintenance, and missed sampling. To date, the well pump has been replaced, and monitoring was finished and reported once samples could be pulled again.

What should I do as a consumer? There is nothing you need to do at this time.

What is being done by the utility? Pala Utilities Department worked with USEPA to conduct all required contaminant monitoring.





Aerial View of Pala, early 20th Century

FOR MORE INFORMATION (OR TRANSLATED REPORT IN ANOTHER LANGUAGE)

For more information, contact the Heidi Brow / Pala Environmental Department [35008 Pala Temecula Road, PMB 50, Pala, CA 92059][fax: 760-742-3189].

HBROW@PALATRIBE.COM

760-891-3514

PBMI Annual Water Quality Report

12196 Pala Mission Road Pala, CA 92059

Pala's Annual Drinking Water Quality Report